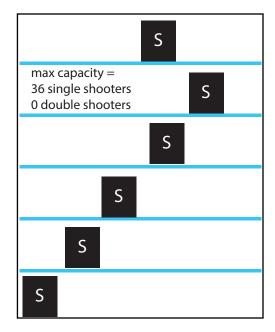
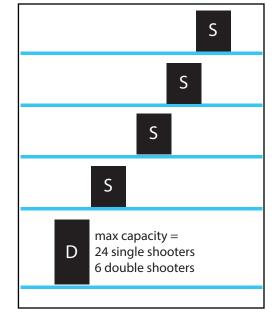
36 Shooter Capacity Shot Glass Display Case Available Shelf Setup Configurations

1.



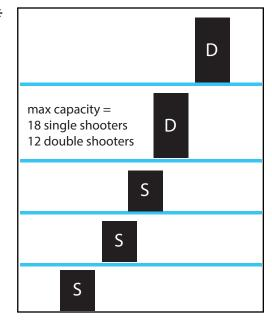
6 Levels Single Shooters

3.



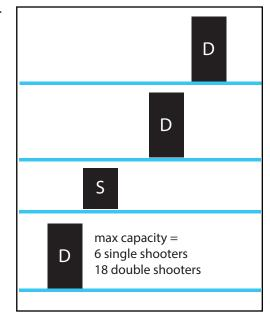
1 Level Double Shooters4 Levels Single Shooters

2.*



2 Levels Double Shooters3 Levels Single Shooters

4.*



3 Levels Double Shooters1 Level Single Shooters